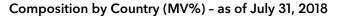
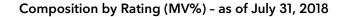
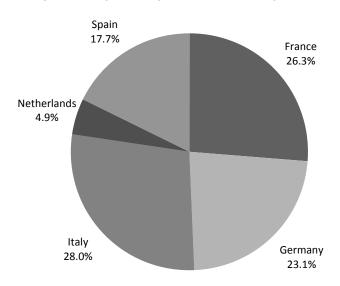
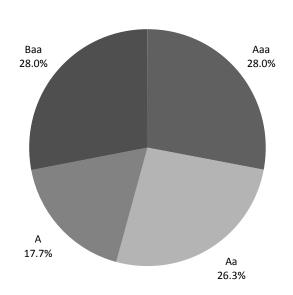
Euro Government Select 1-3 Year Index

The Bloomberg Barclays Euro Government Select 1-3 Year Bond Index measures the performance of EUR-denominated, fixed-rate government debt with remaining time to maturity between 1 and 3 years. Eligible countries include: France, Germany, Italy, Netherlands, and Spain. The index was created in July 2018, with history backfilled to June 1, 2013.









Rules for Inclusion

Amount Outstanding	EUR300mn minimum par amount outstanding.						
Quality	• From August 2018, bonds must be rated B3/B-/B- or above using the middle rating of Moody's, S&P, and Fitch after dropping the highest and lowest available ratings. Local currency treasury issues are rated using the long term local currency sovereign rating from Moody's, S&P and Fitch.						
	 Prior to August 2018, the index included only investment grade bonds (Baa3/BBB-/BBB-) or higher using the same rating methodology as outlined above based on Moody's, S&P, and Fitch. 						
	 Expected ratings at issuance may be used when other index-eligible bonds from the same issuer hold the same actual rating as the expected rating. 						
Maturity	 Bonds must have at least one year and up to, but not including, 3 years remaining until final maturity, regardless of optionality. 						
	Bonds must have an original maturity of at most 11 years.						
Sector	Treasury bonds only.						
Coupon	Fixed rate. Step-up coupons and those that change according to a predetermined schedule are also included.						
Country	Issuer country of risk must be: France, Germany, Italy, Netherlands, or Spain.						
Currency	Principal and interest must be denominated in EUR.						
Market of Issue	Fully taxable, publicly issued in the index member domestic markets.						





Rules for Inclusion

Rules for inclusio	on				
Security Types	Included	Excluded			
	 Fixed-rate bullet, putable and callable bonds 	 Inflation-linked bonds 			
	Soft bullets	• Strips			
	Original issue zero coupon and underwritten MTN	Floating-rate issues			

Rebalancing Rules

Frequency	For each index, Bloomberg maintains two universes of securities: the Returns (Backward) and the Projected (Forward) Universes. The composition of the Returns Universe is rebalanced at each month-end and represents the fixed set of bonds on which index returns are calculated. The Projected Universe is a forward-looking projection that changes daily to reflect issues dropping out of and entering the index but is not used for return calculations. On the last business day of the month (the rebalancing date), the composition of the latest Projected Universe becomes the Returns Universe for the following month.
Index Changes	During the month, indicative changes to securities (credit rating change, sector reclassification, amount outstanding changes, corporate actions, ticker changes, etc.) are reflected daily in the Projected and Returns Universes of the index. These changes may cause bonds to enter or fall out of the Projected Universe of the index on a daily basis, but will affect the composition of the Returns Universe at month-end only, when the index is next rebalanced.
Reinvestment of Cash Flows	Intra-month cash flows from interest and principal payments contribute to monthly index returns but are not reinvested at a short-term reinvestment rate between rebalance dates. At each rebalancing, cash is effectively reinvested into the Returns Universe for the following month so that index results over two or more months reflect monthly compounding.
New Issues	Qualifying securities issued, but not necessarily settled on or before the month-end rebalancing date, qualify for inclusion in the following month's index if the required security reference information and pricing are readily available.

Pricing and Related Issues

Sources & frequency	Bonds are priced on a daily basis by Bloomberg's evaluated pricing service, BVAL.						
Pricing quotes	Bonds are marked on a dollar price basis.						
Timing	4:15pm London; 12:15pm London on early close.						
Bid or Offer Side	The index uses mid-market prices.						
Settlement Assumptions	 T+1 calendar day settlement basis. At month-end, settlement is assumed to be the first day of the following month, even if the last business day is not the last day of the month, to allow for one full month of accrued interest to be calculated. 						
Verification	Daily price moves for each security are analyzed by the index pricing team to identify outliers. Index users may also challenge price levels, which are then reviewed and updated as needed.						
Calendar	The Euro Government Select 1-3 Year Index follows the UK bond market holiday schedule. For month-end dates, the European calendar may also be employed in the event a UK holiday falls on a month-end date but European markets remain open.						

Monthly Returns in EUR, 2013-2018 (%)

	Jan	Feb	Mar	Apr	May	Jun	Jul	Aug	Sep	Oct	Nov	Dec	YTD
2013	-	_	_	_	_	-0.34	0.37	0.03	0.28	0.48	0.26	-0.07	1.01
2014	0.44	0.13	0.18	0.07	0.19	0.27	0.13	0.19	0.07	-0.17	0.12	0.09	1.71
2015	0.17	0.18	0.08	-0.04	0.03	-0.20	0.25	-0.10	0.11	0.17	0.16	-0.11	0.70
2016	0.18	0.05	-0.09	0.00	0.06	0.13	-0.02	-0.01	0.03	-0.19	-0.02	0.24	0.38
2017	-0.28	0.12	-0.14	0.09	0.07	-0.16	0.11	0.04	-0.05	0.10	-0.03	-0.19	-0.33
2018	-0.12	0.04	0.14	-0.07	-0.71	0.34	-0.07	_	_	_	_	_	-0.47

Accessing Index Data

Bloomberg Professional® service Bloomberg benchmarks are the global standard for capital markets investors.

- INDEX<Go> The Bloomberg Indices landing page is a dashboard for index-related information on the terminal. Find daily and monthly index returns for key indices from each index family as well as index publications including methodologies, factsheets, monthly reports, updates and alerts.
- IN<Go> The Bloomberg Index Browser displays the latest performance results and statistics for the indices as well as history. IN presents the indices that make up Bloomberg's global, multi-asset class index families into a hierarchical view, facilitating navigation and comparisons. The "My Indices" tab allows a user to focus on a set of favorite indices.
- PORT<Go> Bloomberg's Portfolio & Risk Analytics solution includes tools to analyze the risk, return, and current structure of indices. Analyze the performance of a portfolio versus a benchmark or use models for performance attribution, tracking error analysis, value-at-risk, scenario analysis, and optimization.
- DES<Go> The index description page provides transparency into an individual index including membership information, aggregated characteristics and returns, and historical performance.

Bloomberg Indices Website (www.bloombergindices.com)

The index website makes available limited index information including:

- Index methodology and factsheets
- Current performance numbers for select indices

Data Distribution

Index subscribers may choose to receive index data in files. Files may include:

- Index level and/or constituent level returns and characteristics for any indices
- Automatic delivery of files via email or SFTP following the completion of the index production process after market close
- Clients may receive standard files or may customize file contents
- Index data is also available via authorized redistributors

Bloomberg Total Return Index Value Tickers: Euro Government Select 1-3 Year and Related Indices

Ticker (EUR Unhedged)	Index	Ticker (EUR Unhedged)	Index
I34058EU	Euro Government Select 1–3 Year	134061EU	Euro Government Select 7-10 Year
134059EU	Euro Government Select 3–5 Year	LEATTREU	Euro Treasury
I34060EU	Euro Government Select 5–7 Year	LBEATREU	Euro Aggregate

Total Return Index Values are available in other currencies and on a hedged basis. Attributes such as yield and duration, are also available. Please refer to Accessing Bloomberg Barclays Index Data Using Bloomberg Tickers for a full list of tickers and attributes that are available.

Index Licensing

Bloomberg requires index data licenses for services and products linked to the Indices

- Index or Constituent-Level Redistribution
- Exchange Traded Notes (ETNs)
- OTC Derivative Products

- Bond Pricing Service
- Index-Linked Insurance Products
- Custom Index Solutions

- Exchange Traded Funds (ETFs)
- Mutual Funds

New York

+1-212-318-1000

London

+44-20-7330-7500

Singapore

+65-6212-1000

Hong Kong

+852-2977-6000

Tokyo

+81-3-3201-8900

Sydney

+61-2-9777-8600

indexhelp@bloomberg.net

Disclaimer

BLOOMBERG is a trademark and service mark of Bloomberg Finance L.P. BARCLAYS is a trademark and service mark of Barclays Bank Plc, used under license. Bloomberg Finance L.P. and its affiliates (collectively, "Bloomberg") or Bloomberg's licensors own all proprietary rights in the BLOOMBERG BARCLAYS INDICES. Neither Bloomberg nor Barclays Bank PLC or Barclays Capital Inc. or their affiliates (collectively "Barclays") quarantee the timeliness, accuracy or completeness of any data or information relating to BLOOMBERG BARCLAYS INDICES or make any warranty, express or implied, as to the BLOOMBERG BARCLAYS INDICES or any data or values relating thereto or results to be obtained therefrom, and expressly disclaims all warranties of merchantability and fitness for a particular purpose with respect thereto. It is not possible to invest directly in an index. Back-tested performance is not actual performance. Past performance is not an indication of future results. To the maximum extent allowed by law, Bloomberg and its licensors, and their respective employees, contractors, agents, suppliers and vendors shall have no liability or responsibility whatsoever for any injury or damages - whether direct, indirect, consequential, incidental, punitive or otherwise - arising in connection with BLOOMBERG BARCLAYS INDICES or any data or values relating thereto - whether arising from their negligence or otherwise. This document constitutes the provision of factual information, rather than financial product advice. Nothing in the BLOOMBERG BARCLAYS INDICES shall constitute or be construed as an offering of financial instruments or as investment advice or investment recommendations (i.e., recommendations as to whether or not to "buy," "sell," "hold" or enter into any other transaction involving a specific interest) by Bloomberg or its affiliates or licensors or a recommendation as to an investment or other strategy. Data and other information available via the BLOOMBERG BARCLAYS INDICES should not be considered as information sufficient upon which to base an investment decision. All information provided by the BLOOMBERG BARCLAYS INDICES is impersonal and not tailored to the needs of any specific person, entity or group of persons. Bloomberg and its affiliates express no opinion on the future or expected value of any security or other interest and do not explicitly or implicitly recommend or suggest an investment strategy of any kind. In addition, Barclays is not the issuer or producer of the BLOOMBERG BARCLAYS INDICES and has no responsibilities, obligations or duties to investors in these indices. While Bloomberg may for itself execute transactions with Barclays in or relating to the BLOOMBERG BARCLAYS INDICES, investors in the BLOOMBERG BARCLAYS INDICES do not enter into any relationship with Barclays and Barclays does not sponsor, endorse, sell or promote, and Barclays makes no representation regarding the advisability or use of, the BLOOMBERG BARCLAYS INDICES or any data included therein. Customers should consider obtaining independent advice before making any financial decisions. ©2018 Bloomberg Finance L.P. All rights reserved.



